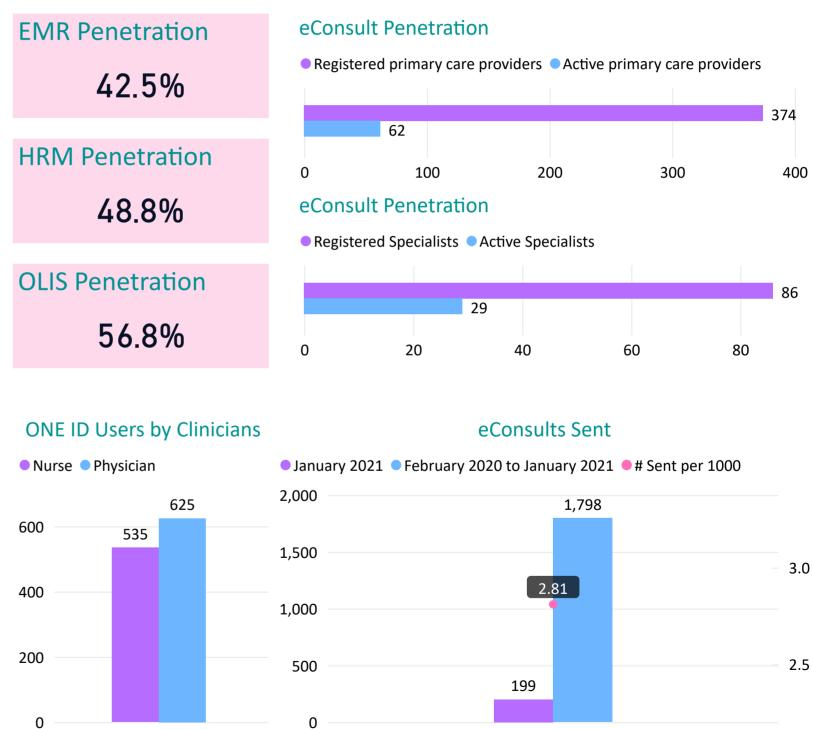
# 7. Appendices

1.1 Appendix A: LHIN 1 - Erie St Clair

Number of Physicians by Vendor						
Vendor	General Practitioner	Specialist	Total ▼			
QHR Technologies Inc.	99	115	214			
Telus Health Solutions	130	29	159			
WELL EMR Group Inc.	13	10	23			
ABELMED	3	6	9			
YES Medical System	1	7	8			
Alpha Global iT Inc.	3	1	4			
YMS		4	4			
Canada Health Systems Inc.	3		3			
P & P Data Systems Inc.		1	1			
Total	252	173	425			

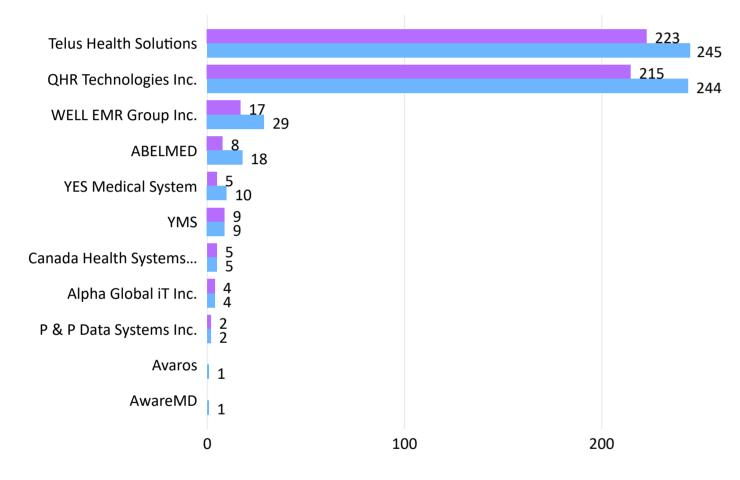




#### 1.1 Appendix A: LHIN 1 - Erie St Clair


Number of HRM and OLIS Users by Vendor

• Number of HRM users • Number of OLIS users



#### Site

Bluewater Health - Petrolia Site
Bluewater Health - Sarnia General Site
Erie Shores Healthcare
Hotel-Dieu Grace Healthcare
Maryvale
Public General Hospital Society of Chatham
Sydenham District Hospital
Windsor Regional Hospital - Metropolitan
Windsor Regional Hospital - Ouellette Campus





HRM	eNotifications
Yes	Yes
Yes	Yes
Yes	Yes
Yes	No
No	No
Yes	Yes

#### 1.2 Appendix B: LHIN 2 - South West

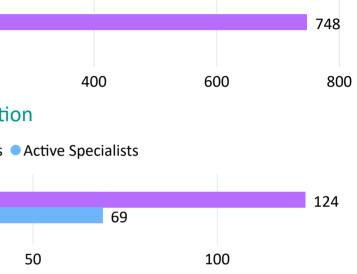
Vendor	General Practitioner	Specialist	Not Specified	Total ▼
Telus Health Solutions	447	102	1	550
QHR Technologies Inc.	299	129		428
WELL EMR Group Inc.	39	17		56
ABELMED	13	6		19
Canada Health Systems Inc.	5	3		8
Avaros	7			7
YMS		6		6
Alpha Global iT Inc.		3		3
InputHealth Systems Inc	1			1
P & P Data Systems Inc.	1			1
Total	812	266	1	1079

EMR Pe	netra 47.6				onsult Penetrati
	33.2	%			146 200 D <b>nsult Penetrati</b> egistered Specialists
OLIS Pe Į	netra 57.1			0	
ONE ID L • Nurse • P		y Clin	icians	<ul> <li>Janua</li> </ul>	ary 2021 • February
1,500		1,513		4,000	
500	630			2,000	
0				0	



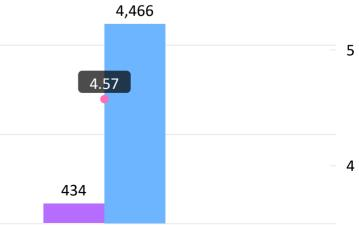
### tion

are providers • Active primary care providers



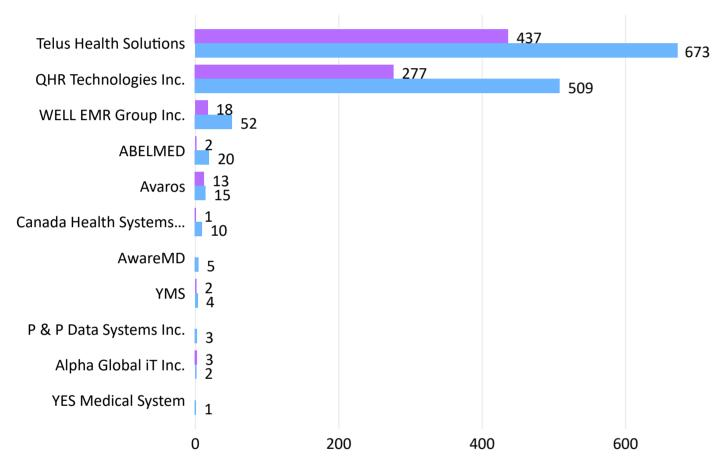
### eConsults Sent

#### y 2020 to January 2021 • # Sent per 1000



#### 1.2 Appendix B: LHIN 2 - South West

Number of HRM and OLIS Users by Vendor



Number of Physicians Live on Dashboard

# 98 dashboard users

Site

Alexandra Hospital Alexandra Marine and General Hospital **Clinton Public Hospital** Four Counties Health Services Corp. Grey Bruce Health Services - Lions Head Grey Bruce Health Services - Markdale Site Grey Bruce Health Services - Meaford Site Grey Bruce Health Services - Owen Sound Grey Bruce Health Services - Southampton Grey Bruce Health Services - Wiarton Site Hanover And District Hospital Listowel Memorial Hospital London Health Sciences Centre - University Hospital London Health Sciences Centre - Victoria Hospital Seaforth Community Hospital South Bruce Grey Health Centre - Chesley South Bruce Grey Health Centre - Durham South Bruce Grey Health Centre - Kincardine South Bruce Grey Health Centre - Walkerton South Huron Hospital St. Marys Memorial Hospital St. Thomas-Elgin General Hospital St..Joseph's Health Care, London St..Joseph's Health Care, London - Parkwood St..Joseph's Health Care, London – St. Thomas Stratford General Hospital Strathroy Middlesex General Hospital **Tillsonburg District Memorial Hospital** Wingham and District Hospital Woodstock General Hospital Trust



,		
	HRM	eNotifications
	Yes	Yes
	Yes	No
	Yes	No
	Yes	Yes

#### 1.3 Appendix C: LHIN 3 - Waterloo Wellington

Vendor	General Practitioner	Specialist	Total ▼
Telus Health Solutions	489	64	553
QHR Technologies Inc.	20	95	115
WELL EMR Group Inc.	34	35	69
P & P Data Systems Inc.	25	3	28
AwareMD		21	21
ABELMED	10	4	14
YMS		6	6
Canada Health Systems Inc.	2	3	5
Alpha Global iT Inc.	1	1	2
Avaros	1		1
YES Medical System		1	1
Total	582	233	815

EMR Penetra 60.1		<ul> <li>Consult Penetration</li> <li>Registered primary card</li> </ul>
HRM Penetra 50.0		0 200 eConsult Penetratio
OLIS Penetra 52.5		0
ONE ID Users b • Nurse • Physician 1,000	y Clinicians	<ul> <li>January 2021</li> <li>February</li> <li>8,000</li> <li>6,000</li> </ul>

4,000

2,000

0

500

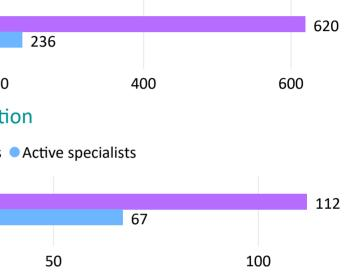
0

397



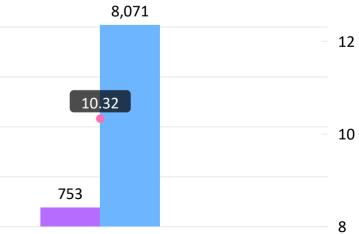
### tion

are providers • Active primary care providers



### eConsults Sent

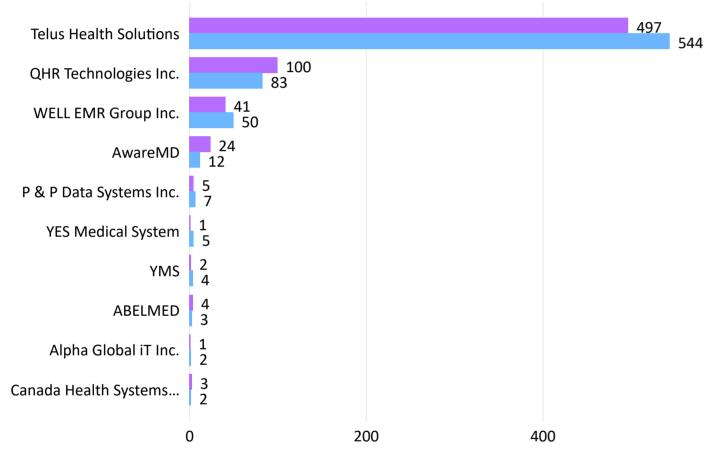
#### y 2020 to January 2021 • # Sent per 1000



#### 1.3 Appendix C: LHIN 3 - Waterloo Wellington

Number of HRM and OLIS Users by Vendor

• Number of HRM users • Number of OLIS users



#### Site

Cambridge Memorial Hospital Grand River Hospital Corp. - Freeport Site Grand River Hospital Corp. - Waterloo Site Groves Memorial Community Hospital Guelph General Hospital Homewood Health Centre Inc. North Wellington Health Care - Mount Forest North Wellington Health Care - Palmerston St. Joseph's Health Centre, Guelph St. Mary's General Hospital

# Number of Physicians Live on Dashboard 68 dashboard users



HRM	eNotifications
Yes	Yes
Yes	No
Yes	Yes

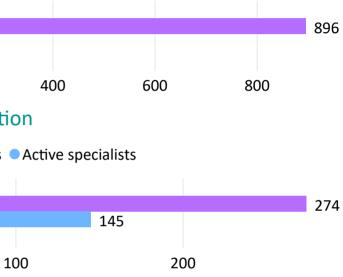
#### 1.4 Appendix D: LHIN 4 - Hamilton Niagara

					<b>EMR</b> Penetration	eConsult Penetratio
					48.8%	Registered primary care
Vendor	General Practitioner	Specialist	Not Specified	lotal	HRM Penetration	0 200
Telus Health Solutions	594	109		703	33.5%	eConsult Penetratio
QHR Technologies Inc.	145	288		433		Registered specialists
WELL EMR Group Inc.	159	85	1	245	OLIS Penetration	
ABELMED	28	40		68	48.6%	
P & P Data Systems Inc.	37	8		45	40.070	0 10
Canada Health Systems Inc.	14	3		17		
YMS	1	13		14	ONE ID Users by Clinicia	ns
AwareMD		5		5	Nurse Physician	January 2021 February 2
YES Medical System	1	1		2	2,307	
Avaros	1			1	2К	6,000
InputHealth Systems Inc		1		1		
Total	980	553	1 1	1534	974	4,000
	-				1K	2,000
					ОК	0



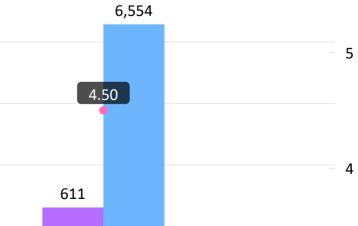
### eConsult Penetration

re providers • Active primary care providers



### eConsults Sent

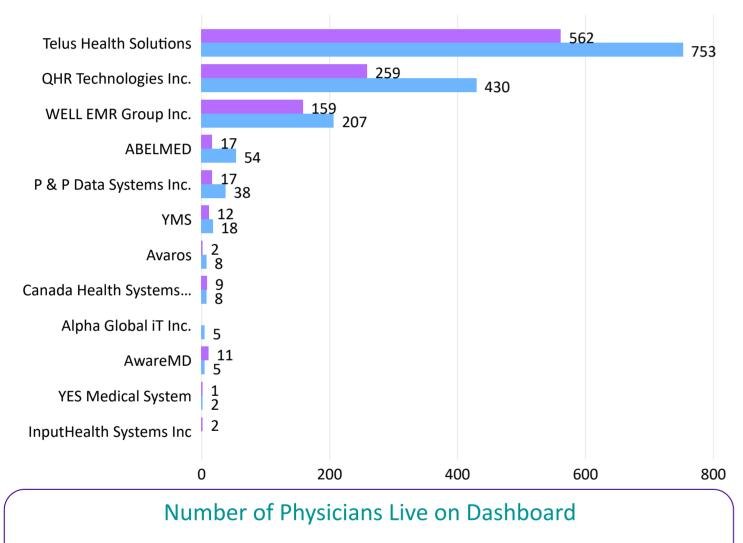
2020 to January 2021 • # Sent per 1000



#### 1.4 Appendix D: LHIN 4 - Hamilton Niagara

Number of HRM and OLIS Users by Vendor

Number of HRM users Number of OLIS users



# 171 dashboard users

Site	HRM	eNotification
Brant Community Healthcare System - Brantford	Yes	Yes
Brant Community Healthcare System - Willet	Yes	No
Haldimand War Memorial Hospital	Yes	Yes
Hamilton Health Sciences Corp General	Yes	Yes
Hamilton Health Sciences Corp Juravinski Cancer Centre	Yes	No
Hamilton Health Sciences Corp Juravinski Hospital	Yes	Yes
Hamilton Health Sciences Corp McMaster Children's Hospital	Yes	No
Hamilton Health Sciences Corp McMaster University Medical Centre	Yes	Yes
Hamilton Health Sciences Corp Regional Rehabilitation Centre	Yes	No
Hamilton Health Sciences Corp Ron Joyce Children's Health Centre	Yes	No
Hamilton Health Sciences Corp St. Peter's Hospital	Yes	Yes
Hamilton Health Sciences Corp West End Clinic/Urgent Care Centre	Yes	Yes
Hamilton Health Sciences Corp West Lincoln Memorial Hospital	Yes	Yes
Joseph Brant Hospital	Yes	Yes
Niagara Health System - Fort Erie Douglas	Yes	Yes
Niagara Health System - Greater Niagara	Yes	Yes
Niagara Health System - Port Colborne Site	Yes	Yes
Niagara Health System - St. Catharines General	Yes	Yes
Niagara Health System - Welland County	Yes	Yes
Norfolk General Hospital	Yes	Yes
Religious Hospital of St. Joseph-Hotel Dieu	Yes	No
St. Joseph's Health Care System Hamilton - Charlton Campus	Yes	Yes
St. Joseph's Health Care System Hamilton - King Campus	Yes	Yes
St. Joseph's Health Care System Hamilton - West 5th Campus	Yes	Yes
West Haldimand General Hospital	Yes	Yes

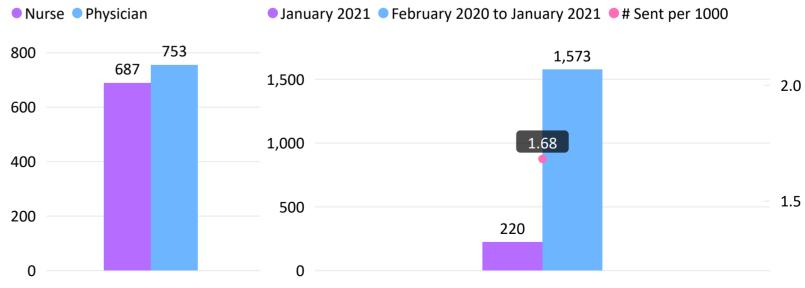


#### 1.5 Appendix E: LHIN 5 - Central West

Vendor	General Practitioner	Specialist	Total ▼
QHR Technologies Inc.	136	123	259
WELL EMR Group Inc.	169	78	247
Telus Health Solutions	179	44	223
P & P Data Systems Inc.	62	4	66
Canada Health Systems Inc.	39	16	55
ABELMED	15	4	19
Alpha Global iT Inc.	2		2
YES Medical System	2		2
YMS	1	1	2
Avaros	1		1
AwareMD		1	1
Total	606	271	877

EMR Penetration 68.1% HRM Penetration 46.7%	eConsult Penetrati <ul> <li>Registered primary car</li> <li>54</li> <li>0 100</li> <li>eConsult Penetrati</li> </ul>
OLIS Penetration	Registered specialists
59.2%	0

### **ONE ID Users by Clinicians**





### tion

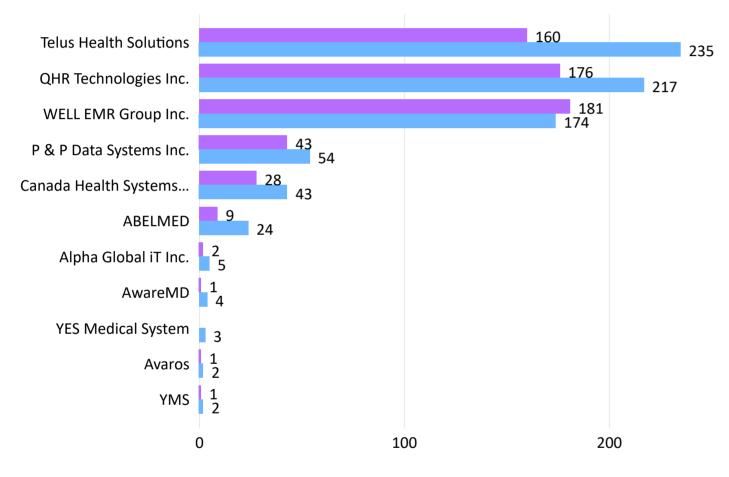
are providers • Active primary care providers



#### 1.5 Appendix E: LHIN 5 - Central West

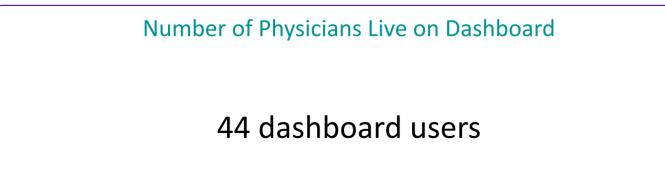
Number of HRM and OLIS Users by Vendor

• Number of HRM users • Number of OLIS users



#### Site

Headwaters Health Care Centre - Dufferin William Osler Health System - Civic Site William Osler Health System - Etobicoke William Osler Health System - Peel Memorial





HRM	eNotifications
Yes	Yes
Yes	No
Yes	No
Yes	No

#### 1.6 Appendix F: LHIN 6 - Mississauga Halton

Vendor	General Practitioner	Specialist	Not Specified	Total ▼
Telus Health Solutions	318	84	1	403
QHR Technologies Inc.	191	146		337
WELL EMR Group Inc.	235	52	2	289
ABELMED	18	21		39
Canada Health Systems Inc.	23	2		25
P & P Data Systems Inc.	16	5		21
AwareMD		20		20
Avaros	14	4		18
Alpha Global iT Inc.	1	2		3
InputHealth Systems Inc	1	2		3
YES Medical System	3			3
YMS	1	2		3
Total	821	340	3	1164

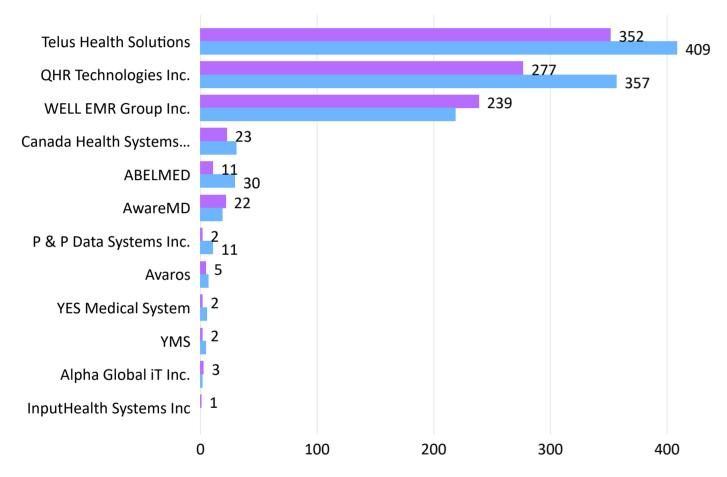




#### 1.6 Appendix F: LHIN 6 - Mississauga Halton

Number of HRM and OLIS Users by Vendor

• Number of HRM users • Number of OLIS users



Number of Physicians Live on Dashboard 75 dashboard users

#### Site

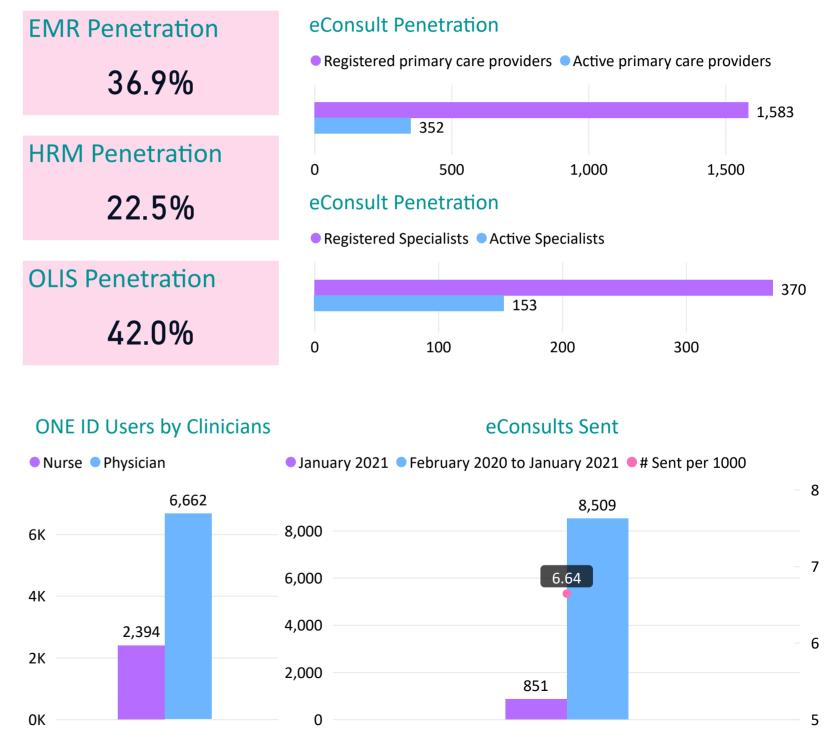
Halton Healthcare Services Corp. - Georgetown Halton Healthcare Services Corp. - Milton Halton Healthcare Services Corp. - Oakville Trillium Health Partners - Credit Valley Trillium Health Partners - Mississauga Site Trillium Health Partners - Queensway Health



HRM	eNotifications
Yes	No

#### 1.7 Appendix G: LHIN 7 - Toronto Central

Vendor	General Practitioner	Specialist	Not Specified	Total
ABELMED	27	51	1	78
Alpha Global iT Inc.	12	2		14
Avaros	3			3
AwareMD		6		6
Canada Health Systems Inc.	55	11		66
P & P Data Systems Inc.	32	15		47
QHR Technologies Inc.	166	414		580
Telus Health Solutions	713	220	1	934
WELL EMR Group Inc.	314	143		457
YES Medical System	3	11		14
YMS	1	3	1	5
Total	1326	876	2	2204

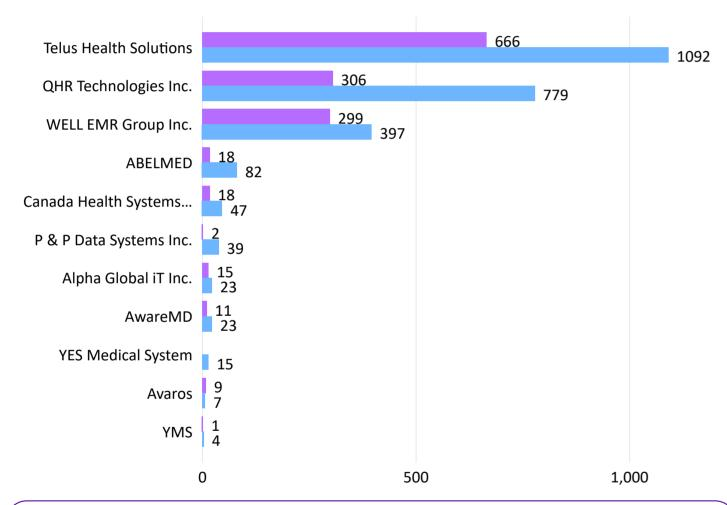




#### 1.7 Appendix G: LHIN 7 - Toronto Central

Number of HRM users

Number of HRM and OLIS Users by Vendor



Number of Physicians Live on Dashboard

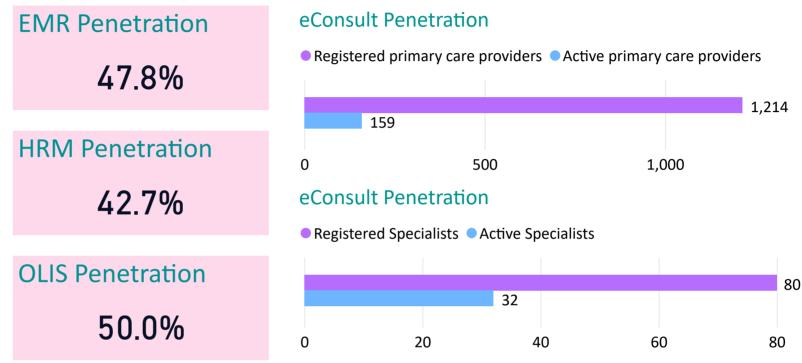
# 119 dashboard users

Site	HRM	eNotifications
Baycrest Hospital (North York)	Yes	No
Casey House Hospice	No	No
Centre For Addiction & Mental Health - College Street Site	Yes	No
Centre For Addiction & Mental Health - Queen Street Site	Yes	No
Holland Bloorview Kids Rehab Hospital	No	No
Hospital for Sick Children (The)	No	Yes
Providence Healthcare	No	No
Runnymede Healthcare Centre	No	No
Salvation Army Toronto Grace Health Centre	No	No
Sinai Health System - Bridgepoint Site	Yes	No
Sinai Health System - Mount Sinai Site	Yes	Yes
St Michael's Hospital	Yes	Yes
St. Joseph's Health Centre - Toronto	Yes	Yes
Sunnybrook Health Sciences Centre	Yes	No
Sunnybrook Health Sciences Centre – Orthopaedic Surgery	Yes	No
Sunnybrook Health Sciences Centre – St. John's Rehab	No	No
Toronto East Health Network - Michael Garron Hospital	Yes	Yes
University Health Network - Bickle Centre	Yes	No
University Health Network - General Site	Yes	Yes
University Health Network - Hillcrest	Yes	No
University Health Network - Lyndhurst Centre	Yes	No
University Health Network - Princess Margaret Cancer Centre	Yes	Yes
University Health Network – Toronto Western Site	Yes	Yes
West Park Healthcare Centre (York City)	Yes	No
Women's College Hospital	No	No

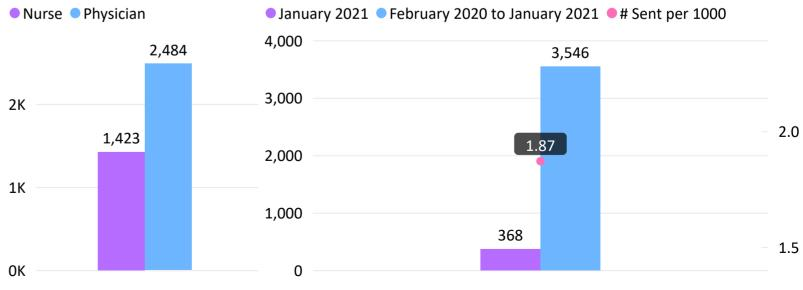


#### 1.8 Appendix H: LHIN 8 - Central

Vendor	General Practitioner	Specialist	Total ▼
Telus Health Solutions	400	148	548
QHR Technologies Inc.	268	234	502
WELL EMR Group Inc.	261	95	356
ABELMED	38	41	79
P & P Data Systems Inc.	58	11	69
Canada Health Systems Inc.	32	21	53
AwareMD		31	31
YES Medical System	2	11	13
YMS	4	7	11
Alpha Global iT Inc.	2	1	3
Total	1065	600	1665



#### **ONE ID Users by Clinicians**

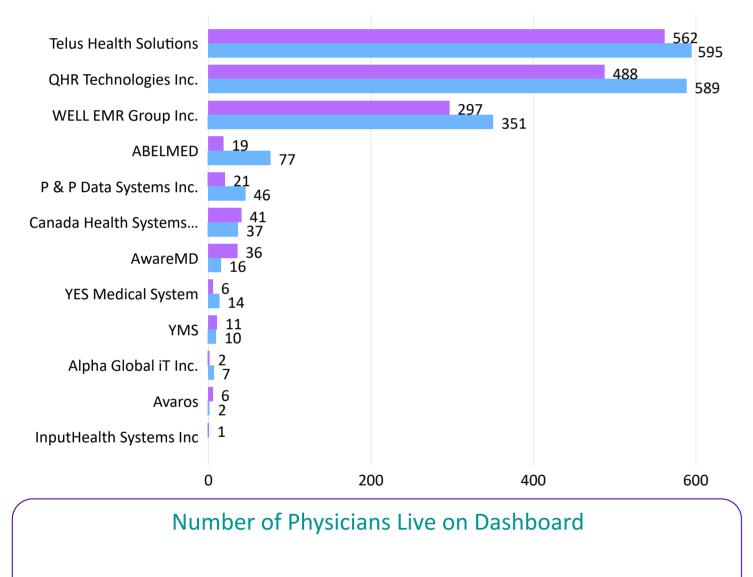




#### 1.8 Appendix H: LHIN 8 - Central

Number of HRM and OLIS Users by Vendor

• Number of HRM users • Number of OLIS users



# 140 dashboard users

#### Site

Don Mills Surgical Unit Humber River Hospital - Wilson Site Mackenzie Health - Richmond Hill Hospital Mackenzie Health - Vaughan Hospital Markham Stouffville Hospital Markham Stouffville Hospital - Uxbridge Site North York General Hospital - Branson Site North York General Hospital - General Site Shouldice Hospital Southlake Regional Health Centre Stevenson Memorial Hospital Alliston



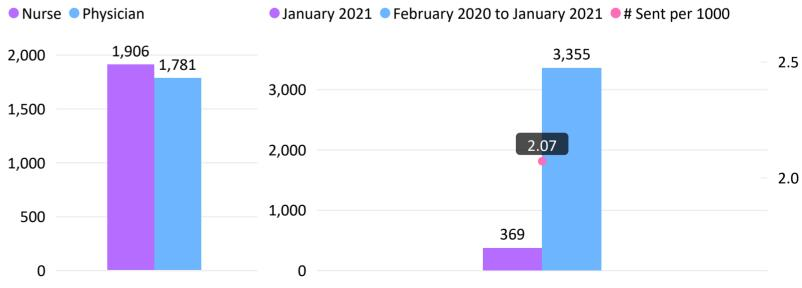
HRM	eNotifications
No	No
Yes	No
No	Yes
Yes	No
Yes	Yes
No	No
Yes	Yes
Yes	Yes

### 1.9 Appendix I: LHIN 9 - Central East

Vendor	General Practitioner	Specialist	Total ▼
Telus Health Solutions	474	134	608
QHR Technologies Inc.	129	160	289
WELL EMR Group Inc.	185	82	267
Canada Health Systems Inc.	47	13	60
P & P Data Systems Inc.	53	5	58
ABELMED	25	27	52
YMS	5	9	14
YES Medical System	2	7	9
Alpha Global iT Inc.	4	2	6
Total	924	439	1363

EMR Penetration	eConsult Penetra	ti
54.3%	<ul> <li>Registered primary ca</li> </ul>	a
	130	
HRM Penetration	0 200	
49.7%	eConsult Penetra	ti
	Registered Specialists	5
OLIS Penetration		
56.7%	0 20	

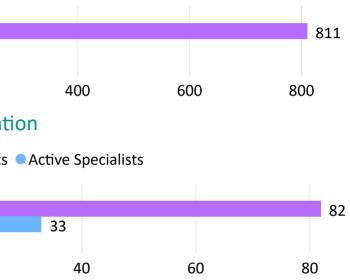
### **ONE ID Users by Clinicians**





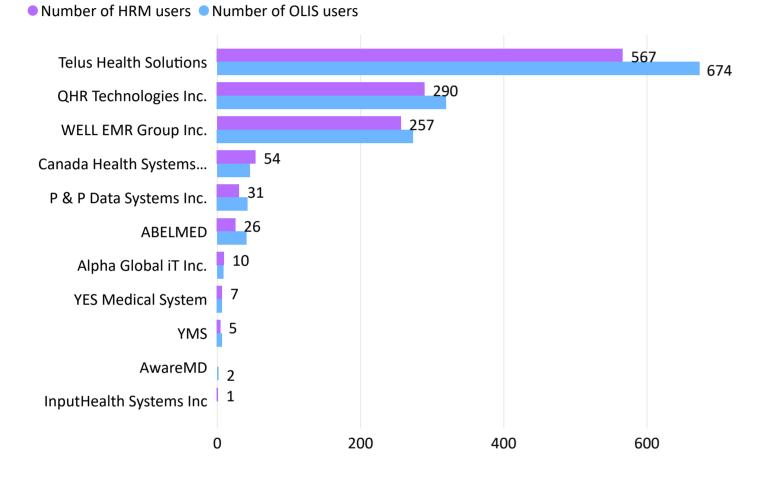
### tion

are providers • Active primary care providers



#### 1.9 Appendix I: LHIN 9 - Central East

Number of HRM and OLIS Users by Vendor



Site

Campbellford Memorial Hospital
Haliburton Highlands Health Service Corp Haliburton
Haliburton Highlands Health Service Corp Minden
Lakeridge Health - Ajax Pickering Hospital
Lakeridge Health – Bowmanville Hospital
Lakeridge Health - Oshawa Hospital
Lakeridge Health - Port Perry Hospital
Lakeridge Health - Whitby Hospital
Northumberland Hills Hospital
Ontario Shores Centre for Mental Health Sciences
Peterborough Regional Health Centre
Ross Memorial Hospital
Scarborough Health Network - Birchmount
Scarborough Health Network - Centenary
Scarborough Health Network - General

### Number of Physicians Live on Dashboard

# 116 dashboard users



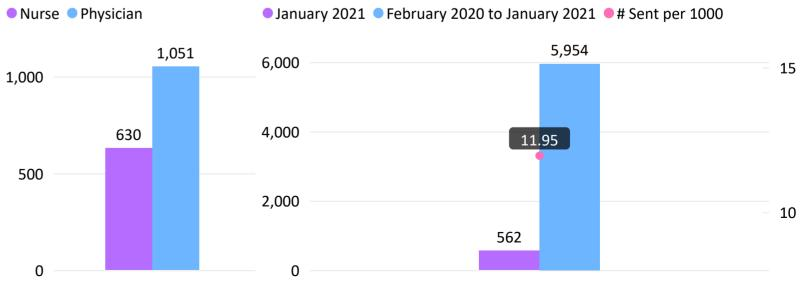
HRM	eNotifications
Yes	Yes
Yes	No
Yes	Yes

#### 1.10 Appendix J: LHIN 10 - South East

Vendor	General Practitioner	Specialist	Total ▼
Telus Health Solutions	314	31	345
QHR Technologies Inc.	49	55	104
WELL EMR Group Inc.	81	15	96
ABELMED		9	9
AwareMD		4	4
P & P Data Systems Inc.	3	1	4
Canada Health Systems Inc.	2		2
YES Medical System		1	1
YMS		1	1
Total	449	117	566

EMR Penetration	eConsult Penetrati
44.5%	Registered primary car
HRM Penetration	0
32.8%	eConsult Penetrati
	Registered Specialists
OLIS Penetration	
52.6%	0 50

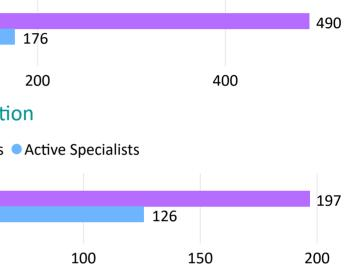
### **ONE ID Users by Clinicians**





### tion

are providers • Active primary care providers



#### 1.10 Appendix J: LHIN 10 - South East

Number of HRM users Number of OLIS users

Number of HRM and OLIS Users by Vendor

274 **Telus Health Solutions** 447 63 QHR Technologies Inc. 106 63 83 WELL EMR Group Inc. 10 15 AwareMD ABELMED 3 8 Canada Health Systems... 4 2 4 P & P Data Systems Inc. Avaros YES Medical System 1 1 1 1 YMS 100 300 0 200 400

Number of Physicians Live on Dashboard

# 60 dashboard users

Site	HRM	eNotifications
Brockville General Hospital	Yes	No
Brockville General Hospital – St. Vincent De Paul	Yes	No
Brockville General Hospital – St. Vincent De Paul (Garden St. Site)	Yes	No
Hotel Dieu Hospital - Kingston	Yes	Yes
Kingston General Hospital	Yes	Yes
Lennox and Addington County General Hospital	Yes	No
Perth & Smith Falls District Hospital - Perth Site	Yes	No
Perth & Smith Falls District Hospital - Smiths Falls	Yes	No
Providence Care Hospital	Yes	No
Quinte Healthcare Corp Belleville General Hospital	Yes	No
Quinte Healthcare Corp North Hastings Hospital (Bancroft)	Yes	No
Quinte Healthcare Corp Prince Edward County Memorial Hospital (Picton)	Yes	No
Quinte Healthcare Corp. – Trenton Memorial Hospital	Yes	No
Royal Ottawa Health Care Group - Brockville Mental Health Centre	Yes	No



#### 1.11 Appendix K: LHIN 11 - Champlain

	1	1	1	
Vendor	General Practitioner	Specialist	Not Specified	Total ▼
Telus Health Solutions	862	203		1065
QHR Technologies Inc.	157	176		333
WELL EMR Group Inc.	195	62	1	258
Canada Health Systems Inc.	57	47		104
InputHealth Systems Inc	27	21	2	50
P & P Data Systems Inc.	48	2		50
ABELMED	3	6		9
Avaros		1		1
Total	1349	518	3	1870

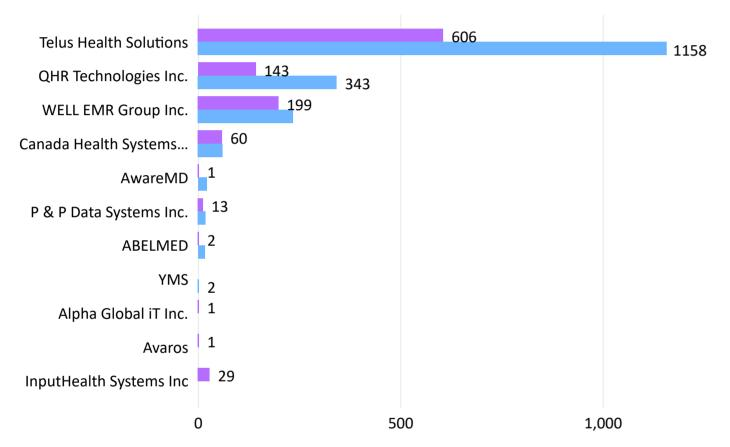




#### 1.11 Appendix K: LHIN 11 - Champlain

Number of HRM and OLIS Users by Vendor

Number of HRM users



### Number of Physicians Live on Dashboard

# 142 dashboard users

# Sending Facility Status

Almonte General Hospital
Arnprior Regional Health
Bruyère Continuing Care Inc Élisabeth Bruyère Hospital
Bruyère Continuing Care Inc Saint Vincent Hospital
Carleton Place and District Memorial Hospital
Children's Hospital of Eastern Ontario
Cornwall Community Hospital
Deep River and District Hospital
Glengarry Memorial Hospital
Hawkesbury and District General Hospital
Hôpital Montfort
Hotel Dieu Hospital of Cornwall
Kemptville District Hospital
Ottawa Hospital (The) - Civic Site
Ottawa Hospital (The) - General Site
Ottawa Hospital (The) - Riverside Site
Ottawa Hospital (The) -The Rehab Centre
Pembroke Regional Hospital Inc.
Queensway-Carleton Hospital
Renfrew Victoria Hospital
Royal Ottawa Health Care Group - Mental Health
St. Francis Memorial Hospital
University of Ottawa Heart Institute
Winchester District Memorial Hospital

Site



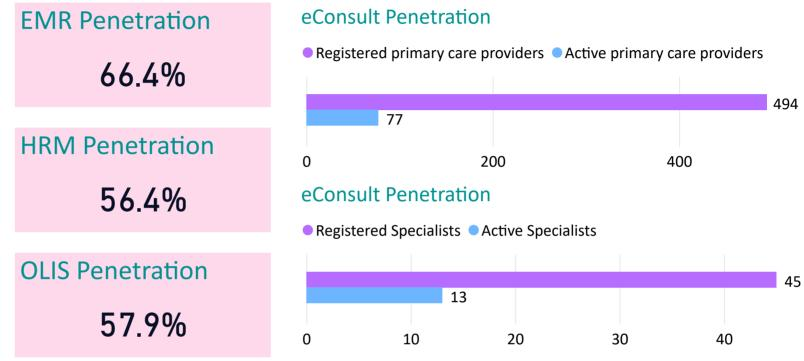
•		
	HRM	eNotifications
	Yes	No
	Yes	Yes
	No	No
	No	No
	Yes	Yes
	Yes	Yes
	Yes	Yes
	Yes	No
	Yes	Yes
	Yes	Yes
	No	Yes
	Yes	No
	Yes	Yes
	Yes	Yes
	Yes	Yes
	Yes	No
	Yes	Yes
	No	No
	Yes	Yes
	Yes	Yes

Yes

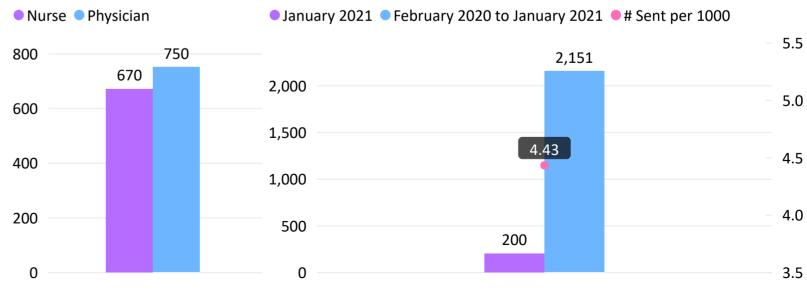
Yes

#### 1.12 Appendix L: LHIN 12 - North Simcoe Muskoka

Vendor	General Practitioner	Specialist	Total ▼
QHR Technologies Inc.	193	98	291
Telus Health Solutions	188	51	239
WELL EMR Group Inc.	8	10	18
ABELMED	-	3	3
Alpha Global iT Inc.	3		3
YMS	1	2	3
AwareMD		1	1
Canada Health Systems Inc.	1		1
P & P Data Systems Inc.		1	1
Total	394	166	560



#### **ONE ID Users by Clinicians**

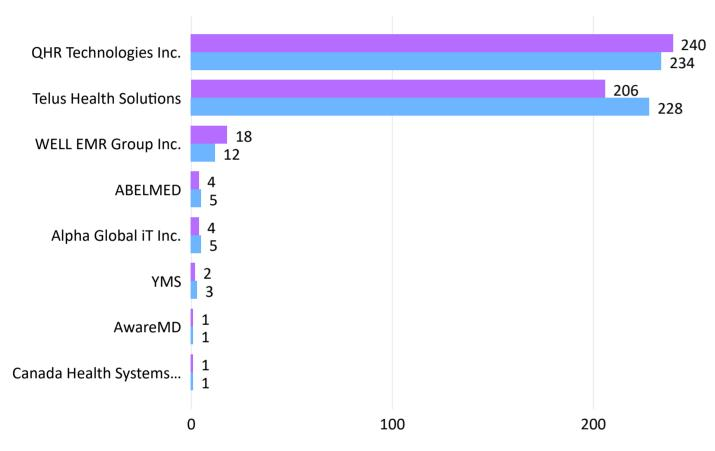




#### 1.12 Appendix L: LHIN 12 - North Simcoe Muskoka

Number of HRM and OLIS Users by Vendor

Number of HRM users



#### Site

Collingwood General and Marine Hospital Georgian Bay General Hospital - Midland Site Georgian Bay General Hospital - Penetanguishene Site Muskoka Algonquin Healthcare - Huntsville District Memorial Muskoka Algonquin Healthcare - South Muskoka Memorial H Orillia Soldiers' Memorial Hospital Royal Victoria Regional Health Centre Waypoint Centre for Mental Health Care

# Number of Physicians Live on Dashboard 21 dashboard users



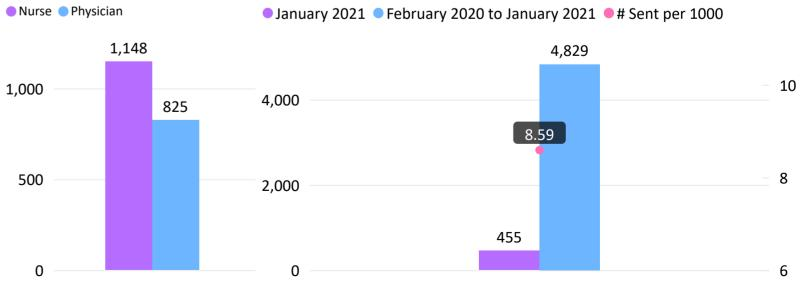
	HRM	eNotifications
	Yes	No
	Yes	No
	Yes	No
l Hospital	Yes	Yes
lospital (Bracebridge)	Yes	Yes
	Yes	Yes
	Yes	Yes
	Yes	No

#### 1.13 Appendix M: LHIN 13 - North East

Vendor	General Practitioner	Specialist	Total ▼
Telus Health Solutions	294	44	338
QHR Technologies Inc.	57	28	85
P & P Data Systems Inc.	23	4	27
WELL EMR Group Inc.	25	1	26
ABELMED	1	6	7
YMS	5	1	6
Canada Health Systems Inc.	3	1	4
Total	408	85	493

EMR Penetration 45.6%	<ul> <li>eConsult Penetrat</li> <li>Registered primary ca</li> </ul>
HRM Penetration 28.9%	111 0 200 eConsult Penetrat • Registered specialists
OLIS Penetration 54.8%	0 10

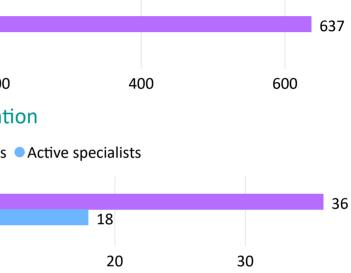
### **ONE ID Users by Clinicians**





### tion

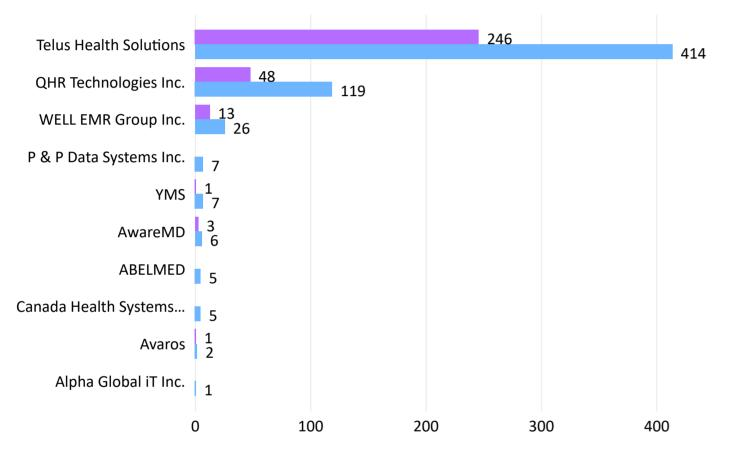
are providers • Active primary care providers



#### 1.13 Appendix M: LHIN 13 - North East

Number of HRM and OLIS Users by Vendor

Number of HRM users Number of OLIS users



### Number of Physicians Live on Dashboard

# 92 dashboard users

## Sending Facility Status

Site

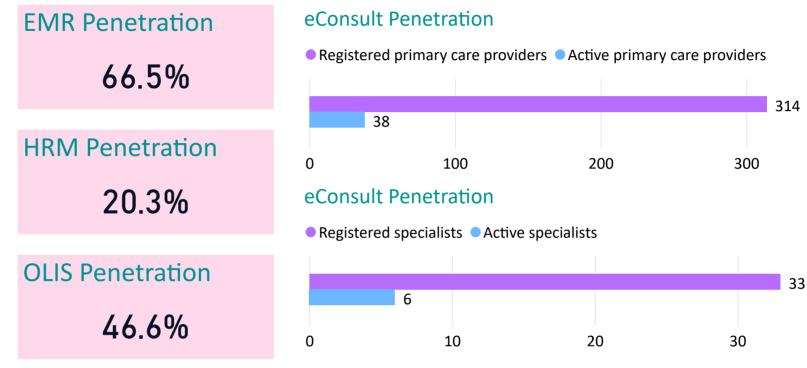
Anson General Hospital **Bingham Memorial Hospital Englehart and District Hospital Espanola General Hospital** Health Sciences North - Ramsey Lake Health Centre Health Sciences North - Sudbury Mental Health & Addictions Health Sciences North - Sudbury Outpatient Centre Hôpital Notre Dame Hospital (Hearst) Hornepayne Community Hospital **Kirkland and District Hospital** Lady Dunn Health Centre Lady Minto Hospital (The) Manitoulin Health Centre - Little Current Manitoulin Health Centre - Mindemoya Unit Mattawa General Hospital North Bay Regional Health Centre North Bay Regional Health Centre - Kirkwood Place North Shore Health Network - Blind River Site North Shore Health Network - Richards Landing Site North Shore Health Network - Thessalon Site Sault Area Hospital - Sault Ste Marie Sensenbrenner Hospital (The) Services de Sante de Chapleau Health Services Smooth Rock Falls Hospital St. Joseph's Continuing Care Centre of Sudbury St. Joseph's General Hospital - Elliot Lake **Temiskaming Hospital Timmins & District General Hospital** Weeneebayko Area Health Authority - Attawapiskat Hospital Weeneebayko Area Health Authority - Fort Albany Hospital Weeneebayko Area Health Authority – Moosonee Health Cer Weeneebayko Area Health Authority - Weeneebayko Genera West Nipissing General Hospital West Parry Sound Health Centre



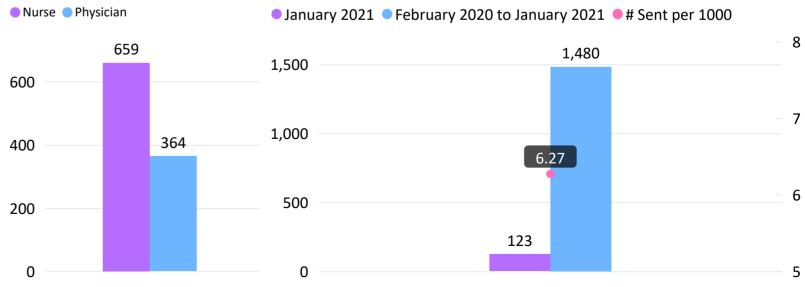
•		
	HRM	eNotifications
	Yes	Yes
s Centre	Yes	Yes
	No	No
	No	No
	Yes	Yes
	Yes	Yes
	Yes	Yes
	Yes	No
	Yes	Yes
	Yes	Yes
	Yes	Yes
	No	No
	Yes	Yes
	Yes	Yes
	Yes	Yes
I	Yes	Yes
	Yes	Yes
ntre	Yes	Yes
al Hospital (Moose Factory)	Yes	Yes
	Yes	Yes
	No	No

#### 1.14 Appendix N: LHIN 14 - North West

Vendor	General Practitioner	Specialist	Total ▼
Telus Health Solutions	122	56	178
QHR Technologies Inc.	37	37	74
WELL EMR Group Inc.	41	4	45
Canada Health Systems Inc.	3	3	6
ABELMED		2	2
P & P Data Systems Inc.		2	2
Total	203	104	307



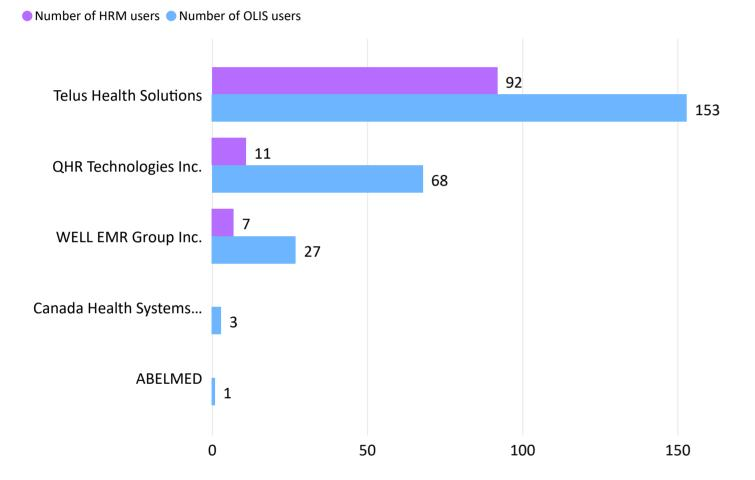
#### **ONE ID Users by Clinicians**





#### 1.14 Appendix N: LHIN 14 - North West

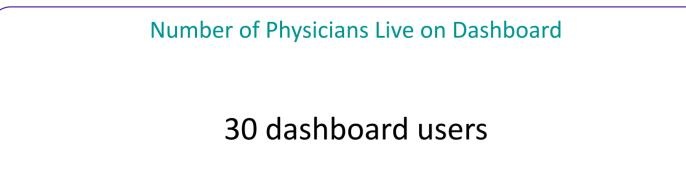
Number of HRM and OLIS Users by Vendor



# **Sending Facility Status**

#### Site

Atikokan General Hospital Dryden Regional Health Centre Geraldton District Hospital Lake-of-the-Woods District Hospital Manitouwadge General Hospital Nipigon District Memorial Hospital North of Superior Healthcare Group - McCausland Hospital (1 North of Superior Healthcare Group - Wilson Memorial Gene Red Lake Margaret Cochenour Memorial Hospital (The) Riverside Health Care - Emo Health Centre Riverside Health Care - La Verendrye Hospital Riverside Health Care - Rainy River Health Centre Sioux Lookout Meno Ya Win Health Centre St. Joseph's Care Group - Lakehead Psychiatric Hospital St. Joseph's Care Group - St Joseph's Hospital Thunder Bay Regional Health Sciences Centre





	HRM	eNotifications
	Yes	Yes
The)	Yes	Yes
eral Hospital	Yes	Yes
	Yes	Yes