# **SWITCHING BETWEEN EMRs**

### LESSONS FROM THE FRONT LINES

Dr. Stephen McLaren OntarioMD Physician Peer Leader





**#OMDESC18** 

### **Faculty/Presenter Disclosures**

- Faculty: Stephen McLaren, BSc, MD, CCFP, FCFP
- Relationship with Commercial Interests:
  - OntarioMD-Peer Leader





### **Disclosure of Commercial Support**

No Commercial Support

#### Potential for conflict(s) of interest:

Stephen has received payment from OntarioMD whose product(s) are being mentioned in this program.





### **Mitigating Potential Bias**

Nothing to "sell"





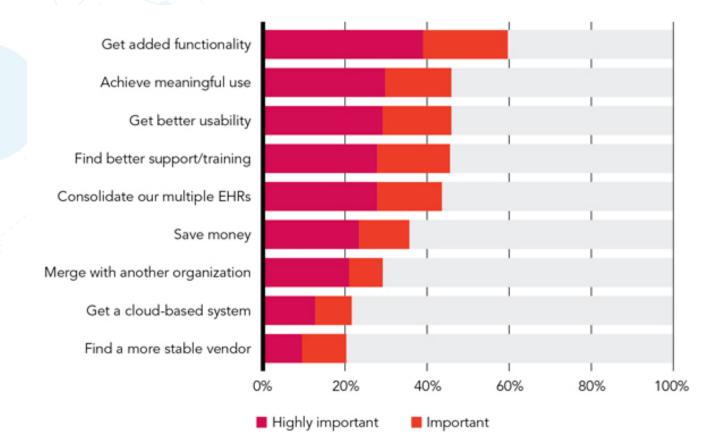


- Outline Why - Is it inevitable? How - Steps and Tools What - Data – 5 key steps to Migration Goals – Short, Medium, Long Term Meet operational and patient care needs
  - Insure clinic efficiency
  - Prevent system "workarounds"
  - Minimize disruption during transition





### Switching Between EMRs Is It Inevitable?



## Acquisition

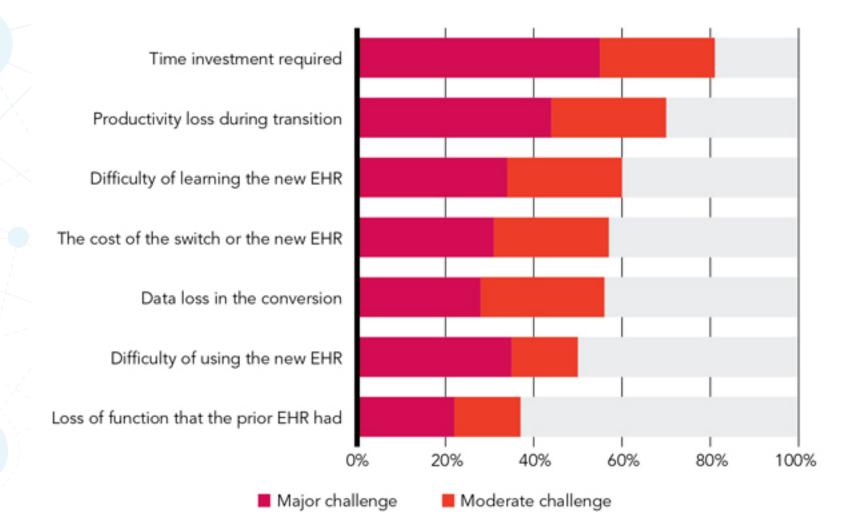
The act of acquiring purchase of a company by strategy of buying and sellin "friendly" one or a "hostile" merger or takeover accord

> OntarioMD Empowered Practices. Enhanced Care.



#OMDESC18

6



https://www.aafp.org/fpm/2015/0100/p13.html Jan-Feb 2015





#### **Steps and Tools**

#### **Steps**

- Choose a New EMR
- Data Migration
- Training / Go Live
- Tweaking & Optimization

#### Tools

- OntarioMD Transition Support Tools
- OntarioMD Data Migration Guide





#### **Steps and Tools**



- OntarioMD Privacy Breach Management Policy
- OntarioMD.ca Privacy Policy
- FAQ Privacy for Physicians and Staff
- Bulletin Ransomware threatens health care industries
- Bulletin Keeping patient data in EMRs private
- Can You Afford a Cyber Data Breach?
- If you're online, you're at risk
- Do you need Cyber Insurance?

#### **Data Migration**

- EMR Data Migration Project Plan
- EMR and Data Migration Guide





Search

#### **Steps**

- Choose a New EMR
- Data Migration
- Training / Go Live
- Tweaking & Optimization

#### **Steps and Tools**

#### OntarioMD – Transition Suppo

**Tools** 

- Transition Support Tools
- OntarioMD Data Migration Guide
- Site Visits

- Peer Support
- Vendor "test" System
- Risk Assessment







**Steps and Tools** 

#### Steps

Choose a New EMR

Data Migration

• Training / Go Live

Tweaking & Optimization

#### Opportunity

- HRM
- OLIS
- eConsult / Referral
- PrescribelT
- Secure email / Portal
- Video visits
- Kiosks
- Tablets
- Interfaces with diagnostics

#### Tools

- OntarioMD Transition Support Tools
- OntarioMD Data Migration Primer





# Switching Between EMRs Risk !

#### Low Risk

- Same Vendor
- New platform

#### **Medium Risk**

- New Vendor
- Co-operation and support between Old and New Vendors
- Experience in data migration

#### **High Risk**

- New Vendor
- Limited inter-vendor co-operation
- No experience with data migration







**Data Migration** 

#### Concept: The new EMR is THE "System of Record"

Data Migration Goal: Historical Data and New Data "behave" the same.









### **Data Migration – 5 Steps**

#### Steps

- Discovery
- Scope Definition
- Conversion
  Development &
  Testing
- Validation & Signoff
- Migration

#### Theory

- Accuracy, clean, how much?
- Understand conversion methods, priorities, troubleshoot
- Sandbox environment to test, Iterative process until satisfied
- Customer signs off on the final data set.
- Vendor delivers data ready for Go-Live

#### Experience

- Good, solve custom fields
- Expectations differed
- Difficult, painstaking attention to detail, "can't became can", OntarioMD assisted
- Easy as step #3 was executed well

Oops





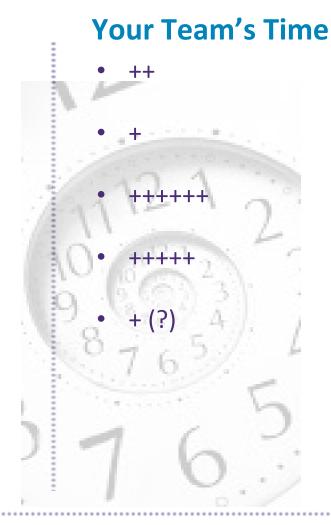
## Switching Between EMRs Data Migration – 5 Steps

#### **Steps**

- Discovery
- Scope Definition
- Conversion Development & Testing
- Validation & Signoff
- Migration

#### Responsibility

- Customer
- Customer & Vendor
- Vendor & Customer
- Customer
- Vendor







## Switching Between EMRs Training and Go-Live

Choose a new EMR

Leverage your experience

**Envision Workflow** 

Build the Go-Live environment

Lock It Down

**Develop New Workflows** 

**Train on Workflows** 

"Not your Old EMR"







Switching Between EMRs Tweaking and Optimization

Improve on Data Migration

New features – e-booking e-mail portal e-consult integrated devices Optimize use of integrated features

Clean data

Common "coding"

Avoid workarounds

Think ahead to the next migration





#### Summary

- Choose a New
  EMR
- Data Migration Success
- Training / Go Live

Risk assessment

Time required

Better operational and patient care experiences.

 Tweaking & Optimization













